

VAASA in figures

68 052/ 113 814

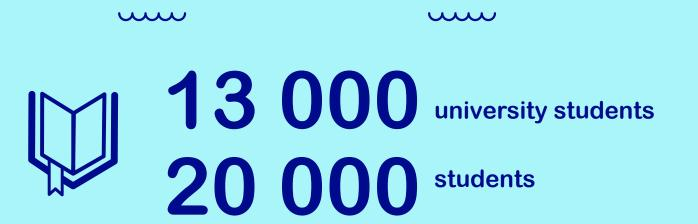
120

different nationalities

97

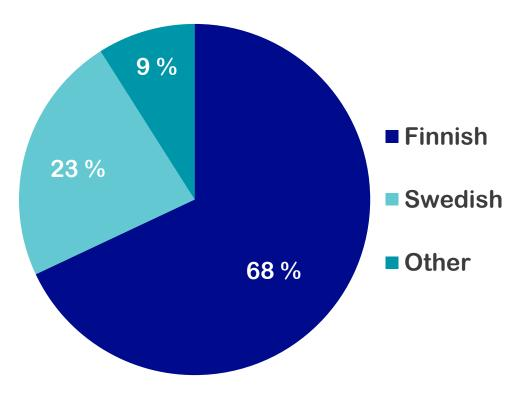
uu

different languages spoken






Languages spoken in Vaasa

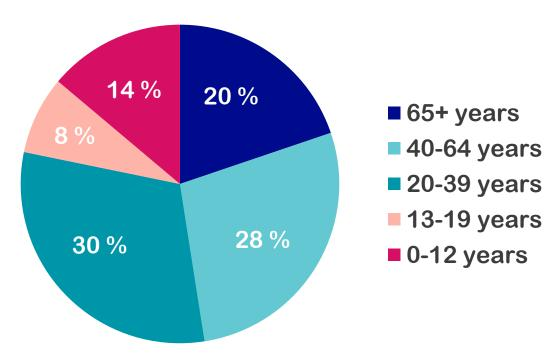


 $V \wedge A S \wedge .$ $V \wedge S \wedge .$

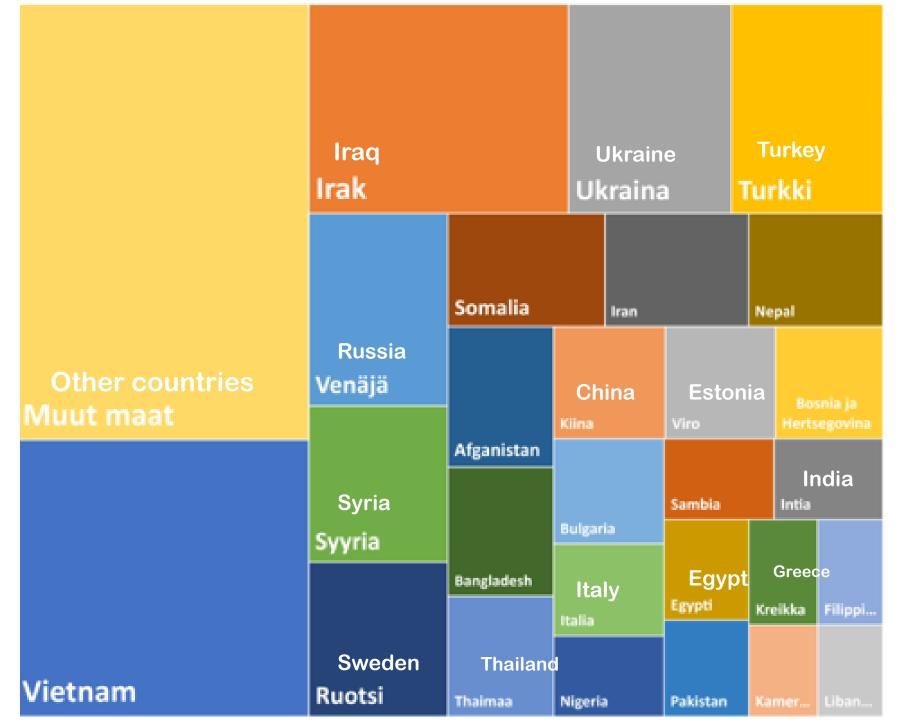


Young population

Vaasa by age group



 $V \wedge A \otimes A$.



Country of origin for international inhabitants moving to Ostrobothnia 2015-2020

Source: Statistics Finland/MDI

 $V \wedge A \otimes A .$ $V \wedge S \wedge .$



Employment in the Vaasa region

- The employment rate is one of the best in Finland
- Unemployment rate 6 %, but at the same time lots of new vacant jobs
- The Vaasa region has about 50 000 jobs
- Job self-sufficiency in Vaasa is 124%
- About 11 000 employees commute to Vaasa and 4300 out from Vaasa

The largest lines of business are:

- 1. Industry (19%),
- 2. Social and health services (18%),
- 3. Retail and wholesale (9%)
- **4. Education (8%)**



Largest employers:

Wellbeing Services County of Ostrobothnia

The City of Vaasa

Wärtsilä

ABB Oy

The Municipality of Mustasaari

Danfoss

Hitachi ABB Power Grids





